## Hantavirus, data=2015, NRC

Note: A case is considered as a Positive IgM serology for Puumala virus.

Figure 1: Yearly distribution of number of Hantavirus cases, 2012 - 2015

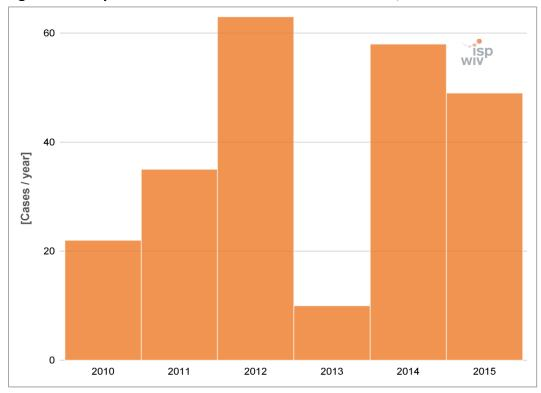
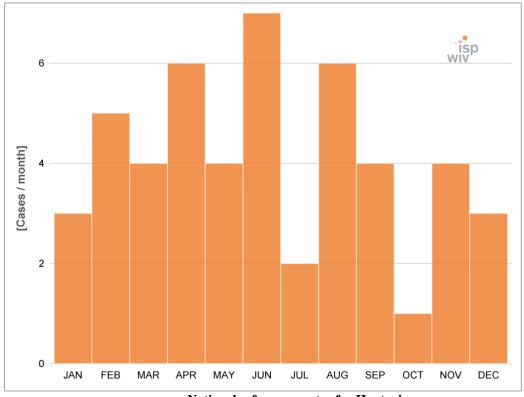


Figure 2: Monthly distribution of number of Hantavirus cases, 2015



National reference center for Hantavirus

© Data may not be reproduced, published, distributed or interpreted without the agreement of the national reference center.

Figure 3: Age distribution of Hantavirus cases, 2015

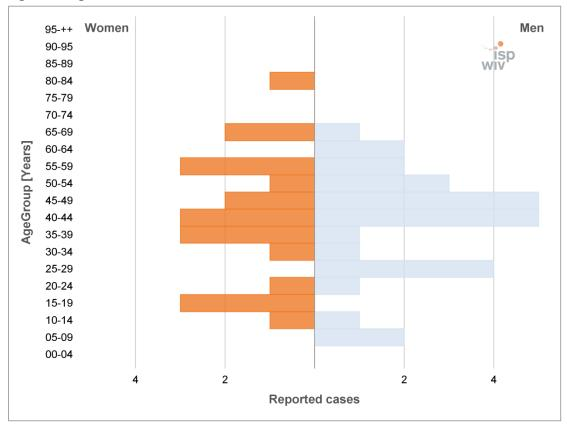


Figure 4: Geographical distribution per district of confirmed Hantavirus cases, 2015

